PROJECT: TYPE DATE:

CATALOG NUMBER LOGIC:



## **Driver housing required. Configure** separately.

\*Requires Safety Cable (SC).

## **CATALOG NUMBER LOGIC**

Example: ST - 36 - G - DE - LED - x64 - SP - SAP - 12 - 11 - B - SC

### MATERIAL

Aluminum

### **SERIES**

ST - Twin Sign Star

#### STEM LENGTH

24" (Standard), 30", 36", \*42", or \*48"

## STYLE

G - Dual Bend, 45° Radius

### **FIXTURE**

DE - Denali Series

### **SOURCE**

LED - Chip on Board Technology

## **LED TYPE**

x58 - 12W/2700K/80CRI	x62 - 20W/3000K/80CRI	x66 - 27W/4000K/80CRI	
x59 - 12W/3000K/80CRI	x63- 20W/4000K/80CRI	x67 - 27W/2700K/90CRI	<b>Ø</b>
x60 - 12W/4000K/80CRI	x64 - 27W/2700K/80CRI	x68 - 27W/3000K/90CRI	<b>Ø</b>
x61 - 20W/2700K/80CRI	x65 - 27W/3000K/80CRI	x69 - 27W/3500K/80CRI	

## **OPTICS**

SP - Spot (15°) FL - Flood (35°) WFL - Wide Flood (60°)

## FINISH (See page 2 for full-color swatches)

Standard Finishes (BZP, BZW, BLP, BLW, WHP, WHW, SAP, VER)

Premium Finish (ABP, AMG, AQW, BCM, BGE, BPP, CAP, CMG, CRM, HUG, NBP, OCP, RMG, SDS, SMG, TXF, WCP, WIR)

Also available in RAL Finishes

## LENS TYPE\*\*

9 - Clear (Standard)

10 - Spread 12 - Soft Focus 13 - Rectilinear

## SHIELDING\*\*

11 - Honeycomb Baffle

## **CAP STYLE**

A - 45°

B - 90°

C - Flush

D - 45° Less Weephole (Interior use only)

E - 90° Less Weephole (Interior use only)

## **OPTIONS**

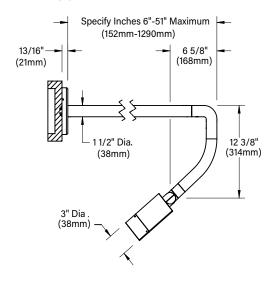
SC - Safety Cable with Mounting Canopy (Available for 24", 30", and 36". Req. for 42" and above)

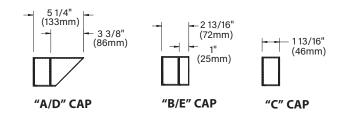


<sup>\*\*</sup>Accommodates up to 2 lens/shielding media.

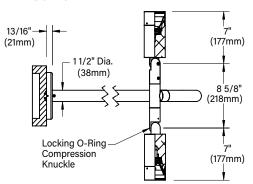
PROJECT: DATE: TYPE:

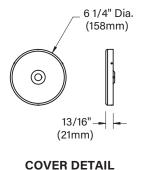
## **SIDE VIEW**

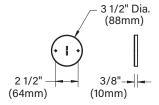












Standard w/ 42" & 48" lengths Optional w/ 24", 30", & 36" lengths

SAFETY CABLE W/MOUNTING CANOPY

## STANDARD FINISHES



Click Here to view larger, full-color swatches of all available finishes on our website.

## PREMIUM FINISHES

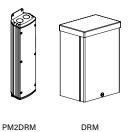


**MADE IN THE USA** 

559.438.5800 | INFO@BKLIGHTING.COM | BKLIGHTING.COM

DATE: PROJECT: TYPE:

Accessories (Configure separately)



## **SPECIFICATIONS**

ELECTRICAL	WATTAGE	12W, 20W, or 27W LED
	WIRING	Teflon® coated, 18AWG, 600V, 250°C rated and certified to UL 1659 standard.
	REMOTE DRIVER	For use with remote LED driver. See remote driver submittal to determine remote distance and wiring requirements prior to detailing field installation of any remote wiring.
PHYSICAL	MATERIALS	Furnished in copper-free aluminum (6061-T6).
	STYLE	G style features dual bend for 45° transition from fixture to stem.
	BODY	Unibody design is fully machined from solid billet and provides enclosed, water-proof wireway and integral heat sink for maximum component life. Integral knuckle for maximum mechanical strength. High temperature, silicone 'O' Ring provides water-tight seal. Anti-condensation and corrosion vent equalizes fixture pressure and eliminates potential for damage to internal components.
	KNUCKLE	Patented 360HD mounting system features a mechanical taper-lock, which allows a full 180° vertical adjustment without the use of aim-limiting serrated teeth. High temperature, silicone 'O' Ring provides water-tight seal and compressive resistance to maintain fixture position. Design withstands 73 lbs. static load prior to movement to ensure decades of optical alignment. 1/2" pipe thread for mounting. Biaxial source control provides 360° horizontal rotation in addition to vertical adjustment. Aim & Lock technology allows precision adjustment without the redundant tightening and loosening of knuckle screw.
	CAP	Fully machined and accommodates two (2) lens or louver media.
	LENS	Shock-resistant, tempered glass lens is factory adhered to fixture cap and provides hermetically sealed optical compartment.
	LED	Integrated solid state system and modular design with electrical quick disconnects is scalable for field upgrade and maintenance. LM-80 certified. Title 24, JA8 compliant. Minimum 50,000 hour rated life at 70% of initial lumens (L70). BKSSL technology provides long life, significant energy reduction and exceptional thermal management.
	COLOR MANAGEMENT	Corrected cold phosphor technology delivers near-perfect natural white light. Long term phosphor maintenance over product life. Exact color point conformity exceeds ANSI C78.377 standard. Provides uniform beam with no color variation over angle. Module exceeds 80 CRI (RA>80, R9>16).
	OPTICS	Interchangeable, color-coded OPTIKIT modules permit field changes to optical distribution.
	INSTALLATION	6 1/4" dia., machined canopy permits mounting to 4" octagonal junction box. Junction box installation must be designed to hold full fulcrum weight of fixture (junction box and gasket by others). Optional safety cable with mounting canopy maintains secondary support (standard with 42" and 48" lengths.
	HARDWARE	Tamper-resistant, stainless steel hardware. LOCK aiming screw and canopy mounting screws are black oxide treated for additional corrosion resistance.
TITLE 24, JA8	FINISH	StarGuard, our 15-stage chromate-free process cleans and conversion coats aluminum components prior to application of Class 'A' TGIC polyester powder coating and is RoHS compliant. Powder coat or metal finish options available for brass material and metal finish option only for stainless steel material.
c(UL)us	WARRANTY	5-year limited warranty.
TITLE 24, JA8  CUL US LISTED  ROHS	CERTIFICATION & LISTING	UL tested to IESNA LM-79. UL listed. Certified to CAN/CSA/ANSI standards. RoHS compliant. Title 24, JA8 compliant. Suitable for indoor or outdoor use, in wet locations, and for installation within 4' of the ground. IP66 Rated. Made in the USA with sustainable materials.
MADEINTHE WISA		



**MADE IN THE USA** 

## LAMP & DRIVER DATA (page 1 of 2)

DATE: PROJECT: TYPE:

## **DRIVER ELECTRICAL DATA**

Туре	LED Type	AC Input Range	Frequency Hz	Power Factor At Full Load (Efficiency)	THD	InRush Current	Operating Current	Operation Ambient Temperature	Dimmer Type	Dimmer Range
INC	x58-x63	105-305Vac	50/60	> 0.94	≤5%	< 250mA	700mA	-30° C ~ 50°C	Incandescent	10-100%
INC	x64-x66	105-305Vac	50/60	> 0.94	≤5%	< 250mA	700mA	-30° C ~ 50°C	TRIAC/ELV, (120 Only)	10-100%
010	x64-x66	120-277Vac	50/60	> 0.90	<20%	6A	700mA	-30° C ~ 70°C	0-10 (120 or 277)	10-100%

LM79 DATA OPTICAL DATA

BK No.	ССТ (Тур.)	CRI (Typ.)	Input Watts (Typ.)	L70 Data	Angle	СВСР	Del. Lumens	Muliplier
x58	2700	80	12	50,000	15	3,865	721	0.85
x58	2700	80	12	50,000	35	1,493	661	0.85
x58	2700	80	12	50,000	60	627	623	0.85
x59	3000	80	12	50,000	15	4,048	756	0.89
x59	3000	80	12	50,000	35	1,564	692	0.89
x59	3000	80	12	50,000	60	657	653	0.89
x60	4000	80	12	50,000	15	4,561	851	1.00
x60	4000	80	12	50,000	35	1,762	780	1.00
x60	4000	80	12	50,000	60	740	736	1.00
x61	2700	80	20	50,000	15	7,103	1,307	0.91
x61	2700	80	20	50,000	35	2,623	1,125	0.91
x61	2700	80	20	50,000	60	1,049	1,064	0.91
x62	3000	80	20	50,000	15	7,478	1,376	0.96
x62	3000	80	20	50,000	35	2,761	1,184	0.96
x62	3000	80	20	50,000	60	1,104	1,120	0.96
x63	4000	80	20	50,000	15	7,800	1,435	1.00
x63	4000	80	20	50,000	35	2,880	1,235	1.00
x63	4000	80	20	50,000	60	1,152	1,168	1.00
x64	2700	80	27	50,000	15	15,656	1,767	0.92
x64	2700	80	27	50,000	35	4,649	1,586	0.92
x64	2700	80	27	50,000	60	1,515	1,383	0.92
x65	3000	80	27	50,000	15	16,132	1,820	0.95
x65	3000	80	27	50,000	35	4,791	1,634	0.95
x65	3000	80	27	50,000	60	1,561	1,426	0.95
x66	4000	80	27	50,000	15	17,042	1,923	1.00
x66	4000	80	27	50,000	35	5,061	1,726	1.00
x66	4000	80	27	50,000	60	1,649	1,506	1.00
x67	2700	90	27	50,000	15	14852	1676	0.95
x67	2700	90	27	50,000	35	4411	1504	0.95
x67	2700	90	27	50,000	60	1437	1312	0.95
x68	3000	90	27	50,000	15	15770	1779	0.98
x68	3000	90	27	50,000	35	4683	1597	0.98
x68	3000	90	27	50,000	60	1526	1394	0.98

# LAMP & DRIVER DATA (page 2 of 2)

DATE:	PROJECT:	TYPE:
-------	----------	-------

## **OPTICS**

Optic	Angle
Spot	15°
Flood	35°
Wide Flood	60°