**DELTA STAR LED IP66 RATED** 

PROJECT: TYPE DATE:

CATALOG NUMBER LOGIC:



\*Designed for use with LED transformer. Requires magnetic low voltage dimmer.

\*\*Please see Adjust-e-Lume photometry to determine desired intensity.

\*\*\*The 360SL cost is already included in the price of UPM, UPM dual, and Power Canopy.

## **CATALOG NUMBER LOGIC**

Example: B - DS - LED - e64 - SP - A7 - BZP - 12 - 11 - A - 360SL

### MATERIAL

(Blank) - Aluminum B - Brass S - Stainless Steel

### **SERIES**

DS - Delta Star

#### SOURCE

LED - with Integral Dimming Driver (25W min. load when dimmed)\*

#### **LED TYPE**

e64 - 7W LED/2700K e79 - 7W LED/2700K 90CRI e65 - 7W LED/3000K e80 - 7W LED/3000K 90CRI e66 - 7W LED/4000K e81 - 7W LED/3500K 80CRI

e74 - 7W LED/Amber

## **OPTICS**

NSP - Narrow Spot (13°) MFL - Medium Flood (23°) SP - Spot (16°) WFL - Wide Flood (31°)

## **ADJUST-E-LUME® OUTPUT INTENSITY\*\***

A9 (Standard), A8, A7, A6, A5, A4, A3, A2, A1

## FINISH (See page 2 for full-color swatches)

Standard Finishes (BZP, BZW, BLP, BLW, WHP, WHW, SAP, VER)

Premium Finish (ABP, AMG, AQW, BCM, BGE, BPP, CAP, CMG, CRM, HUG, NBP, OCP, RMG, SDS, SMG, TXF, WCP, WIR)

Also available in RAL Finishes

Brass Finishes (MAC, POL, MIT)

Stainless Steel Finishes (MAC, POL)

## **LENS TYPE**

12 - Soft Focus 13 - Rectilinear

## **SHIELDING**

11 - Honeycomb Baffle

## **CAP STYLE**

A - 45°

B - 90°

C - Flush Lens

D - 45° Less Weephole (Interior use only)

E - 90° Less Weephole (Interior use only)

F - 90° with Flush Lens

## **OPTION**

360SL - Knuckle Mounting System\*\*\*

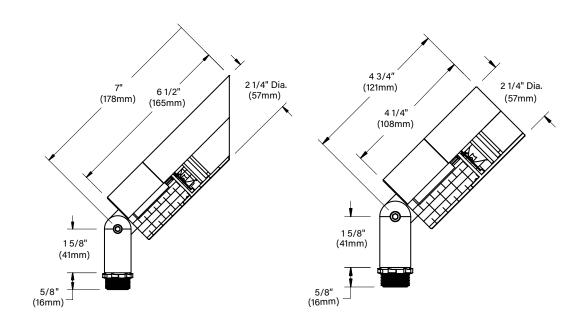
## **MOD OPTIONS**

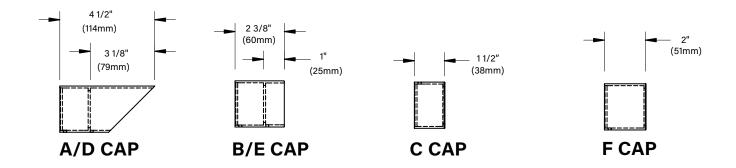
5 - 5 Ft Leads

25 - 25 Ft Leads

DELTA STAR LED IP66 RATED

DATE: PROJECT: TYPE:






## STANDARD FINISHES



<u>Click Here</u> to view larger, full-color swatches of all available finishes on our website.

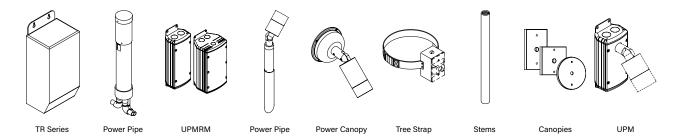
## PREMIUM FINISHES



DELTA STAR LED IP66 RATED

DATE: PROJECT: TYPE:

Accessories (Configure separately)



## **SPECIFICATIONS**

ELECTRICAL	WATTAGE	7W LED
	WIRING	XLPE, 18GA,150C, 600V, rated and certified to UL3321.
	REMOTE TRANSFORMER	For use with 12VAC remote transformer or magnetic transformers only. B-K Lighting cannot guarantee performance with third party manufacturers' transformers.
PHYSICAL	MATERIALS	Furnished in copper-free aluminum (6061-T6), brass (360) or stainless steel (304).
	BODY	Unibody design with enclosed, water-proof wireway and integral heat sink is fully machined from solid billet.
	KNUCKLE	LOCK Knuckle is integral to the body and features an interior taper machined from solid billet and a second, reverse angle taper allowing full 180° vertical adjustment without the use of aim-limiting serrated teeth. High temperature, silicone 'O' Ring provides water-tight seal and compressive resistance to maintain fixture position. Design withstands 73 lbs. static load prior to movement for optical alignment with a ½" pipe thread for mounting. Optional 360SL provides biaxial source control with 360° horizontal rotation in addition to vertical adjustment.
	CAP	Fully machined and accommodates two (2) lens or louver media.
	LENS	Shock-resistant, tempered glass lens is factory adhered to fixture cap and provides hermetically sealed optical compartment.
	LED	Integrated solid state system and modular design with electrical disconnects allow for easy field upgrade and maintenance. High power, forward throw source complies with ANSI C78.377 binning requirements and exceeds ENERGY STAR® lumen maintenance requirements. LM-80 certified components. Integral, constant current driver. 12VAC/VDC input. 50/60Hz. Proprietary input control scheme achieves power factor correction and eliminates inrush current (limited to <250mA non-dimming). Output, overvoltage, opencircuit, and short circuit protected. Conforms to Safety Std. C22.2 No. 250.13-12.
	DIMMING	Line voltage dimmable via magnetic low voltage dimmer with dedicated neutral conductor. Remote magnetic transformer with LED loads should be loaded to 25% of the transformer VA (watts) rated value.
	ADJUST-E-LUME	Integral electronics allow for dynamic lumen response at the individual fixture. Indexed (100% to 25% nom.) lumen output. Maintains output at desired level or may be changed. Specify factory preset output intensity.
	OPTICS	Interchangeable OPTIKIT modules permit optical field changes. Color-code: Narrow Spot (NSP) = red; Spot (SP) = green; Medium Flood (MFL) = yellow; Wide Flood (WFL) = blue.
	HARDWARE	Tamper-resistant, stainless steel hardware. LOCK aiming screw is black oxide treated for additional corrosion resistance.
	FINISH	StarGuard, our 15-stage chromate-free process cleans and conversion coats aluminum components prior to application of Class 'A' TGIC polyester powder coating and is RoHS compliant. Powder coat or metal finish options available for brass material and metal finish option only for stainless steel material.
	WARRANTY	5-year limited warranty.
c∰jus LISTED RoHS∜	CERTIFICATION & LISTING	ITL tested to IESNA LM-79. UL Listed. Certified to CAN/CSA/ANSI Standards. RoHS compliant. Suitable for indoor or outdoor use, in wet locations, and for installation within 4' of the ground. IP66 Rated. Made in the USA with sustainable processes.
USA		



# LAMP & DRIVER DATA (e64, e65, e66, e74)

DATE: PROJECT: TYPE:

DRIVER	Input Volts	InRush Current	Operating	Dimmable	Operation Ambient Temperature
DATA	12VAC/DC 50/60Hz	<250mA (non-dimmed)	700mA	Magnetic Low Voltage Dimmer	-22°F-194°F (-30°C - 90°C)

LM79 DATA			Ά	L70 DATA	OPTICAL DATA			
BK No.	CCT (Typ.)	CRI (Typ.)	Input Watts (Typ.)	Minimum Rated Life (hrs.) 70% of initial lumens (L <sub>70</sub> )	Angle	СВСР	Delivered Lumens	Multiplier
e64 —	2700K	80	7	50,000	13°	5993	456	0.87
	2700K	80	7	50,000	16°	4546	445	0.87
	2700K	80	7	50,000	23°	1726	397	0.87
	2700K	80	7	50,000	31°	1131	399	0.87
e65 —	3000K	80	7	50,000	13°	6131	466	0.89
	3000K	80	7	50,000	16°	4650	455	0.89
	3000K	80	7	50,000	23	1766	406	0.89
	3000K	80	7	50,000	31°	1157	409	0.89
	4000K	80	7	50,000	13°	6889	524	
e66 —	4000K	80	7	50,000	16°	5225	511	
	4000K	80	7	50,000	23°	1984	456	
=	4000K	80	7	50,000	31°	1300	459	
	Amber	80	7	50,000	13°	3,927	299	0.57
e74 - -	Amber	80	7	50,000	16°	2,978	291	0.57
	Amber	80	7	50,000	23°	1,131	260	0.57
	Amber	80	7	50,000	31°	741	262	0.57

## **OPTICS**

Optic	Angle		
NSP - Narrow Spot	13°		
SP - Spot	16°		
MFL - Medium Flood	23°		
WFL - Wide Flood	31°		