PROJECT: TYPE DATE:

CATALOG NUMBER LOGIC:



Anchor kit may be shipped ahead upon request.

*120V only

CATALOG NUMBER LOGIC

Example: UO - 42 - LED - x139 - 1 - BLP - RE1 - INC - MT

MATERIAL

Aluminum

SERIES

UO - Union Bollard

OVERALL HEIGHT

42"

SOURCE

LED - Chip on Board Technology

LED TYPE

x138 - 20W LED/2700K/80CRI

x139 - 20W LED/3000K/80CRI

x140 - 20W LED/3500K/80CRI

x141 - 20W LED/4000K/80CRI

TYPE II OPTIC ORIENTATION

1 - Wide Throw

2 - Forward Throw

FINISH (See page 2 for full-color swatches)

Standard Finishes (BZP, BZW, BLP, BLW, WHP, WHW, SAP, VER)

Premium Finish (ABP, AMG, AQW, BCM, BGE, BPP, CAP, CMG, CRM, HUG, NBP, OCP, RMG, SDS, SMG, TXF, WCP, WIR)

Also available in RAL Finishes

RECEPTACLE

(Blank) - No Receptacle

RE1 - Receptacle 20A

RE2 - Receptacle w/ 1 USB-A and 1 USB-C port

RE3 - Receptacle w/ RJ45 Jack

CONTROL TYPE

ELV - Dimming Driver (For use with Electronic Low Voltage Dimmer)*

INC - Dimming Driver (For use with Incandescent Dimmer)*

010 - Dimming Driver (For use with 0-10 Dimmer, 1-100% Dimming)

INPUT VOLTAGE

MT - 120-277 VAC Input

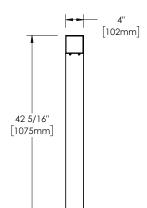
PROJECT: DATE: TYPE:

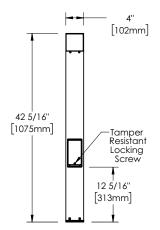
(Shown with No Receptacle)

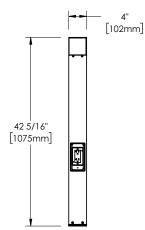
(Shown with Receptacle Option)

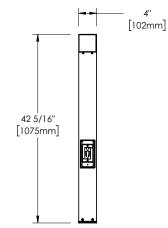
(RE1 Shown with Duplex-GFCI)

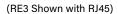
(RE2 Shown with Duplex-Dual with USB)

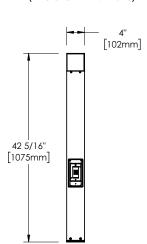




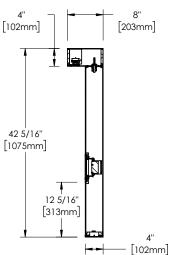




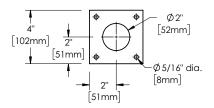








STANDARD ANCHOR BASE MOUNTING



ANCHOR KIT



STANDARD FINISHES



Click Here to view larger, full-color swatches of all available finishes on our website.

PREMIUM FINISHES





(AQW)





	Textured Forest (TXF)
	Hunter Green (HUG)
Salar Salar	
1	Clear Anodized

MADE IN THE USA

Cream

(CRM)

559.438.5800 | INFO@BKLIGHTING.COM | BKLIGHTING.COM

Natural Brass

Powder (NBP)

UNION® BO	LLARD LED	(INTEGRAL DRIVER
-----------	-----------	------------------

IP66 RATED

DATE: PROJECT: TYPE:

Accessories (Configure separately)

SPECIFICATIONS

ELECTRICAL	WATTAGE	20W LED
	WIRING	Fixture factory pre-wired with SEOOW,16/3GA,105C (INC/ELV) / SJTOW,16/5GA,105C (0-10) / RE1 & RE2 - 12GA, Solid Copper Wire, PVC Coated, 90C, 600V.
	DRIVER	500mA, Class A, constant current integral driver. 120 & 277 VAC (nominal) primary input voltage. 50/60Hz. >0.9 Power Factor, ≤20%THD (nominal at 120VAC full load.) Output over-voltage, over-current, and short circuit protection with auto recovery. Dimming driver for use with 0-10V, Incandescent, Standard TRIAC, or ELV dimmers. 1-100% range. *INC/ELV dimming at 120VAC only.
PHYSICAL	MATERIALS	Furnished in Copper-Free Aluminum (Type 6061-T6)
	HOUSING	4x4x1/8" wall extruded copper-free aluminum (6061-T6)
	LENS	Shock-resistant, tempered glass lens is factory adhered to fixture and provides liquid tight sealed fixture housing.
	LED	Integrated solid state system and modular design with electrical disconnects allow for easy field upgrade and maintenance. LM-80 certified. Minimum 50,000 hour rated life at 70% of initial lumens (L70). LED technology provides long life, significant energy reduction and exceptional thermal management.
	IN-USE COVER	Furnished in copper-free aluminum (6061-T6).
	RE1 - RECEPTACLE 20A	20 Amp, 125 Volt, NEMA 5-20R, 2P, 3W Duplex Receptacle.
	RE2 - RECEPTACLE W/1USB-A AND1USB-C PORT	Combination Ports, One Type A, One Type C, Weather and Tamper Resistant 15A/125V Duplex, 5 Amp, 5 Volts USB Ports.
	RE3 - RECEPTACLE W/ RJ45 JACK	Receptacle with RJ45 Jack. Punch down tool required (by others).
	INSTALLATION	4"x4" black anodized aluminum base with galvanized steel anchor plate and 18" steel threaded rods. For use in poured concrete footing.
	HARDWARE	Tamper-resistant, stainless steel hardware.
	WARRANTY	5 year limited warranty.
	CERTIFICATION AND LISTING	UL tested to IESNA LM-79. UL Listed. Certified to CAN/CSA/ANSI Standards. ADA compliant receptacle. RoHS compliant. Suitable for indoor or outdoor use. Suitable for use in wet locations. IP66 Rated. Made in USA.
CUL)US LISTED ROHS		
PoHS∜		
MOLIO ,		



MADE IN THE USA

LAMP & DRIVER DATA (INTEGRAL DRIVER)

DATE: PROJECT: TYPE:

LM79 DATA					OPTICAL DATA				
BK No.	CCT (Typ.)	CRI (Typ.)	Fixture Watts	L70 Data	Accessory/Optic	Roadway Class	BUG	Del. Lumens	
x138	2700	80	20	50,000	2	Type II Short	B0 U1 G0	784	0.97
x139	3000	80	20	50,000	2	Type II Short	B0 U1 G0	871	1.08
x140	3500	80	20	50,000	2	Type II Short	B0 U1 G0	898	1.12
x141	4000	80	20	50,000	2	Type II Short	B0 U1 G0	805	
x138	2700	80	20	50,000	1	Type II Short	B0 U1 G0	1128	0.97
x139	3000	80	20	50,000	1	Type II Short	B0 U1 G0	1252	1.08
x140	3500	80	20	50,000	1	Type II Short	B0 U1 G0	1292	1.12
x141	4000	80	20	50,000	1	Type II Short	B0 U1 G0	1158	