SQUARE STEP STAR (MR16 LAMP - JUNCTION BOX)

IP65 RATED

DATE: PROJECT: TYPE:

CATALOG NUMBER LOGIC:



*Lamp details available on the 3rd page.

**For use in Back Box installation only.

CATALOG NUMBER LOGIC

Example: B - SQ - MR - 359 - BLP - AJ - TP

MATERIAL

(Blank) - Aluminum B - Brass

INSTALLATION

(Blank) - Back Box

SERIES

SQ - Square Step Star

SOURCE

MR - MR16 Lamp

LAMP TYPE

0 - MR16 HALOGEN LAMP (Furnished by others)

MR16 LED (This choice requires lamp number selection)*

FINISH (See page 2 for full-color swatches)

Standard Finishes (BZP, BZW, BLP, BLW, WHP, WHW, SAP, VER)

Premium Finish (ABP, AMG, AQW, BCM, BGE, BPP, CAP, CMG, CRM, HUG, NBP, OCP, RMG, SDS, SMG, TXF, WCP, WIR)

Also available in RAL Finishes

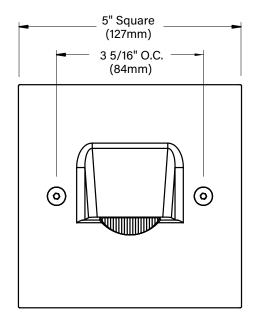
Brass Finishes (MAC, POL, MIT)

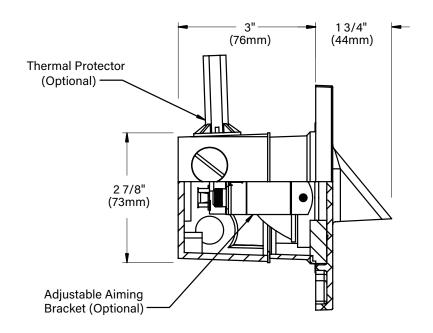
OPTION

AJ - Adjustable Lamp Bracket**

TP - Thermal Protection (20W lamp max.)**

TYPE: DATE: PROJECT:





STANDARD FINISHES



Click Here to view larger, full-color swatches of all available finishes on our website.

PREMIUM FINISHES

Cascade Mtn.	Rocky Mtn.	Sierra Mtn	Aleutian Mtn	Textured Forest
Granite (CMG)	Granite (RMG)	Granite (SMG)	Granite (AMG)	(TXF)
Black Chrome	Beige (BGE)	Weathered	Old Copper	Hunter Green
(BCM)		Copper (WCP)	(OCP)	(HUG)
Antique Brass	Brown Patina	Sonoran Desert	Weathered Iron	Clear Anodized
Powder (ABP)	Powder (BPP)	Sandstone (SDS)	(WIR)	Powder (CAP)
Cream (CRM)	Antique White (AQW)	Natural Brass Powder (NBP)		

MADE IN THE USA

559.438.5800 | INFO@BKLIGHTING.COM | BKLIGHTING.COM

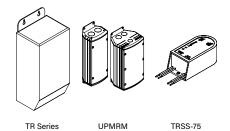


By SORAA™

B-K Lamp # 359 Base: GU5.3 Bi-Pin Input Voltage: 12V CCT: 2700K Beam: 10° Spot	Mfg. #: MR16- SM16-07-10D-827-H1 Wattage: 7.5W Lamp Efficacy: 77 (Lm/W) Rated Life: 35,000 hrs	CBCP (cd): 8000 CRI: >90 Power Factor: 0.92 Dimmable: Yes Lumens: 575	Distance feet (50% GBCP) Footcandles 0.5' 634 6' 1.0' 160 9' 1.6' 69 12' 2.1' 40 15' 2.6' 23
B-K Lamp # 361 Base: GU5.3 Bi-Pin Input Voltage: 12V CCT: 2700K Beam: 25° Narrow Flood	Mfg. #: MR16- SM16-07-25D-827-H1 Wattage: 7.5W Lamp Efficacy: 80 (Lm/W) Rated Life: 35,000 hrs	CBCP (cd): 3170 CRI: >90 Power Factor: 0.92 Dimmable: Yes Lumens: 600	Distance feet (50% CBCP) Footcandles 1.3' 251 6' 2.7' 63 9' 4.0' 27 12' 5.3' 16 15' 6.7' 9
B-K Lamp # 362 Base: GU5.3 Bi-Pin Input Voltage: 12V CCT: 2700K Beam: 36° Flood	Mfg. #: MR16- SM16-07-36D-827-H1 Wattage: 7.5W Lamp Efficacy: 80 (Lm/W) Rated Life: 35,000 hrs	CBCP (cd): 1550 CRI: >90 Power Factor: 0.92 Dimmable: Yes Lumens: 600	Distance feet (50% CBCP) Footcandles 1.9' 119 6' 3.9' 30 9' 5.8' 13 12' 7.8' 7 15' 9.7' 4
B-K Lamp # 363 Base: GU5.3 Bi-Pin Input Voltage: 12V CCT: 3000K Beam: 10° Spot	Mfg. #: MR16- SM16-07-10D-830-H1 Wattage: 7.5W Lamp Efficacy: 80 (Lm/W) Rated Life: 35,000 hrs	CBCP (cd): 8400 CRI: >90 Power Factor: 0.92 Dimmable: Yes Lumens: 600	Distance feet 3' (50% CBCP) Footcandles 0.5' 666 6' 1.0' 168 9' 1.6' 72 12' 2.1' 42 15' 2.6' 24
B-K Lamp # 365 Base: GU5.3 Bi-Pin Input Voltage: 12V CCT: 3000K Beam: 25° Narrow Flood	Mfg. #: MR16- SM16-07-25D-830-H1 Wattage: 7.5W Lamp Efficacy: 84 (Lm/W) Rated Life: 35,000 hrs	CBCP (cd): 3300 CRI: >90 Power Factor: 0.92 Dimmable: Yes Lumens: 630	Distance feet (50% CBCP) Footcandles 1.3' 266 6' 2.7' 67 9' 4.0' 29 12' 5.3' 17
B-K Lamp # 366 Base: GU5.3 Bi-Pin Input Voltage: 12V CCT: 3000K Beam: 36° Flood	Mfg. #: MR16- SM16-07-36D-830-H1 Wattage: 7.5W Lamp Efficacy: 84 (Lm/W) Rated Life: 35,000 hrs	CBCP (cd): 1650 CRI: >90 Power Factor: 0.92 Dimmable: Yes Lumens: 630	Distance feet (50% CBCP) Footcandles 1.9' 125' 125 129' 5.8' 14 12' 7.8' 8 15' 9.7' 5

DATE: PROJECT: TYPE:

Accessories (Configure separately)



SPECIFICATIONS

ELECTRICAL	WATTAGE	7.5W			
	SOCKET	Specification grade, ceramic body, minature bi-pin quartz lamp holder. GU5.3 base. Nickel alloy contacts and heat resistant, spring loaded, stainless steel lamp retaining clips.			
	WIRING	Teflon® coated wire, 18AWG, 600V, 250° C rated and certified to UL 1659 standard.			
	TRANSFORMER	For use with 12VAC remote transformer.			
PHYSICAL	MATERIALS	Furnished in copper-free aluminum (360) or brass (360).			
	BACKBOX	Rectangular, $4-5/8" \times 2-7/8"$ deep, cast aluminum construction. Front access for wire connection and inspection. Provided with five (5) $1/2"$ NPS tapped holes and two (2) plugs. Suitable for concrete pour.			
	FACEPLATE	Cast construction with machined finish. Countersunk holes provide for flush hardware mounting with two (2) tamper-resistant, stainless steel mounting screws. Stainless steel universal mounting ring for faceplate adjustment and 1/8" thick HT-805A silicone foam gasket with acrylic adhesive for water-tight seal.			
	LAMP	For use with bi-pin MR16 lamps. Not for use with IR technology lamps. Halogen sourced by others.			
	INSTALLATION	For use with 50W maximum lamp when installed into non-combustible materials or with 20W maximum lamp into combustible materials (Type Non IC) (requires optional thermal protection).			
	LENS	Heat treated rectilinear lens provides wide lateral distribution and long forward throw.			
	AIMING & CONTROL	90° optical cutoff for mounting heights well below typical visual glare angles. Optional adjustable lamp bracket provides up to 24° vertical aiming, captive thumb screw and quick release bracket to maintain optical alignment during re-lamping.			
	FINISH	StarGuard, our 15-stage chromate-free process cleans and conversion coats aluminum components prior to application of Class 'A' TGIC polyester powder coating and is RoHS compliant. Powder coat or metal finish options available for brass material and metal finish option only for stainless steel material.			
	WARRANTY	5-year limited warranty.			
	CERTIFICATION & LISTING	ITL tested to IESNA LM-79. UL Listed. Certified to CAN/CSA/ANSI Standards. RoHS compliant. Suitable for indoor or outdoor use, in wet locations, and for installation in combustible materials (Type Non-IC) and within 4' of the ground. IP65 Rated. Made in the USA with sustainable processes.			
c(VL)us					
LISTED					
RoHS∜					
MADE IN THE					

